



#### LED STADIUM LIGHT LED FLOOD LIGHT



### > Features of IMS Series

IMS series is an energy-saving and economical LED flood light which is suitable for stadium lighting. It is also suitable for large outdoor lighting such as ports, truck loading bay, and docks.

- Power range: 480W/600W/800W.
- · Robust die-cast aluminum housing. (EN AC-46100).
- UV stabilized polyester powder paint finish for durability and corrosion resistance.
- The internal wiring structure is greatly simplified, the design is more reasonable, convenient for installation and debugging.
- Uniform luminous flux and low glare, better night vision performance.
- · Compatible with DALI, 1-10V, PWM, Timer dimming.
- 3G vibration rating, conform to standard IEC 68-2-6.
- Built-in surge protection device, protect the outdoor fixtures to prolong the life, avoid overload or being damaged by lightning.



100-277V 277-480V 50/60HZ



L90B10 >52000hrs @ 25°C



IP66 IK09











Better Performance Starts with Better Lighting






# > Perfect Design for Gaming

Versatile mounting bracket for easy installation, the minimum adjustment angle is  $\pm 5^{\circ}$  . 3G vibration rating, conform to standard IEC 68-2-6.

Pin type terminal inside the driver box, quick installation, easy maintenance





Separated driver box, fin-shape heat dissipation design, speed up air convection, dynamic thermal management to maximizes cooling efficiency and significantly improves the lifespan of fixture.










Accurate light distribution for different project needs. Adopt Seoul 3030/5050 LED chips to ensure a high-quality light source. Optics is precisely designed to shape the distribution, maximizing efficiency and application. Modular optical assemblies enable simple replacement and fast maintenance.







Laser aiming

Glare shield (light visor) reduce spill light and sky glow while maximizing efficiency and application spacing.



# > Application Reference Softball Baseball American Football TYPICAL LAYOUT **BASEBALL FIELD WITH 6 POLE DESIGN** Fixture: 800W IMS Fixture: 1600W HID Fixture Count: 46 Fixture Count: 44 Average Light Level: 50fc (infield) 30fc (outfield) Average Light Level: 50fc (infield) 30fc (outfield) Total Wattage: 73,600W Total Wattage: 35,200W

\*Due to the constant improvements in product development, individual parameters might change. Please refer to our sales or R&D team for most up-to-date conterspecifications are subject to change without notice.





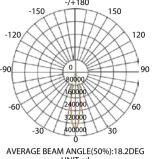
#### **Parameter Table**

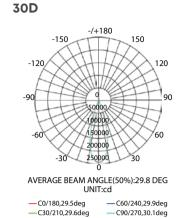
#### **Electrical Data**

Model Power(W) Input voltage THD PF UGR Control Option Operating temperature Driver brand Surge Protection Photometric Data  Efficacy(Im/W) (CRI 70Ra, 4000K, Std. Dev ±3%) 60D  Luminous flux (Im) (CRI 70Ra, 4000K, Std. Dev ±3%) 60D —  ULOR CCT CRI Beam angle LED Manufacturer LED model  15D —  Working current of single LED 30D —  Lens	AOK-480WiMS 480W  3030 130lm/W 5050 140lm/W 3030 140lm/W 5050 160lm/W 3030 62400lm 5050 67200lm 3030 67200lm 5050 76800lm 5050 76800lm	AOK-600WiMS 600W 100-277VAC, 50/60Hz, 277-480VA optional <20% >0.96 <222 DALI, 1-10V/PWM/Timer dimming -40°C to 50°C (-40 °F to 122 °F) Meanwell/Inventronics 10kV, 20kV optional  3030 130Im/W 5050 140Im/W 3030 140Im/W 3030 140Im/W 3030 78000Im 5050 84000Im 3030 84000Im	3030 130lm/W 5050 135lm/W 3030 140lm/W 5050 155lm/W 3030 140lm/W 5050 155lm/W 3030 140lm/W 5050 155lm/W
Input voltage THD PF UGR Control Option Operating temperature Driver brand Surge Protection Photometric Data   Efficacy(Im/W) (CRI 70Ra, 4000K, Std. Dev ±3%)  60D  Luminous flux (Im) (CRI 70Ra, 4000K, Std. Dev ±3%)  60D  ULOR CCT CRI Beam angle LED Manufacturer LED model  15D  Working current of single LED 30D  60D	3030 130lm/W 5050 140lm/W 3030 140lm/W 5050 160lm/W 3030 62400lm 5050 67200lm 3030 67200lm 5050 76800lm 3030 67200lm	100-277VAC, 50/60Hz, 277-480VA optional <20% >0.96 <222 DALI, 1-10V/PWM/Timer dimming -40°C to 50°C (-40 °F to 122 °F) Meanwell/Inventronics 10kV, 20kV optional  3030 130Im/W 5050 140Im/W 3030 140Im/W 3030 140Im/W 3030 140Im/W 3030 78000Im 5050 84000Im 3030 84000Im	3030 130lm/W 5050 135lm/W 3030 140lm/W 5050 155lm/W 3030 140lm/W 5050 155lm/W 3030 104000lm
THD PF UGR Control Option Operating temperature Driver brand Surge Protection Photometric Data  15D —  Efficacy(Im/W) (CRI 70Ra, 4000K, Std. Dev ±3%) 60D —  Luminous flux (Im) (CRI 70Ra, 4000K, Std. Dev ±3%) 60D —  ULOR CCT CRI Beam angle LED Manufacturer LED model  15D —  Working current of single LED 30D —	5050 140lm/W 3030 140lm/W 5050 160lm/W 3030 140lm/W 5050 160lm/W 3030 62400lm 5050 67200lm 3030 67200lm 3030 67200lm	<20% >0.96 <22 DALI, 1-10V/PWM/Timer dimming -40°C to 50°C (-40 °F to 122 °F) Meanwell/Inventronics 10kV, 20kV optional  3030 130lm/W 5050 140lm/W 3030 140lm/W 3030 140lm/W 5050 160lm/W 3030 78000lm 5050 84000lm 3030 84000lm	5050 135Im/W 3030 140Im/W 5050 155Im/W 3030 140Im/W 5050 155Im/W 3030 104000Im
PF UGR Control Option Operating temperature Driver brand Surge Protection Photometric Data  15D —  Efficacy(Im/W) (CRI 70Ra, 4000K, Std. Dev ±3%) 60D —  Luminous flux (Im) (CRI 70Ra, 4000K, Std. Dev ±3%) 60D —  ULOR CCT CCRI Beam angle LED Manufacturer LED model  15D —  Working current of single LED 30D —  60D —	5050 140lm/W 3030 140lm/W 5050 160lm/W 3030 140lm/W 5050 160lm/W 3030 62400lm 5050 67200lm 3030 67200lm 3030 67200lm	>0.96	5050 135Im/W 3030 140Im/W 5050 155Im/W 3030 140Im/W 5050 155Im/W 3030 104000Im
Departing temperature Driver brand Surge Protection Photometric Data  15D —  Efficacy(Im/W) (CRI 70Ra, 4000K, Std. Dev ±3%)  15D —  Luminous flux (Im) (CRI 70Ra, 4000K, Std. Dev ±3%)  60D —  JLOR CCT CRI Beam angle LED Manufacturer LED model  15D —  Working current of single LED  30D —  60D —	5050 140lm/W 3030 140lm/W 5050 160lm/W 3030 140lm/W 5050 160lm/W 3030 62400lm 5050 67200lm 3030 67200lm 3030 67200lm	<22 DALI, 1-10V/PWM/Timer dimming -40°C to 50°C (-40 °F to 122 °F) Meanwell/Inventronics 10kV, 20kV optional  3030 130lm/W 5050 140lm/W 3030 140lm/W 3030 140lm/W 3030 140lm/W 3030 78000lm 5050 84000lm 3030 84000lm	5050 135Im/W 3030 140Im/W 5050 155Im/W 3030 140Im/W 5050 155Im/W 3030 104000Im
Control Option Operating temperature Oriver brand Surge Protection  Photometric Data  15D —  Efficacy(Im/W) CRI 70Ra, 4000K, Std. Dev ±3%)  60D —  Luminous flux (Im) CRI 70Ra, 4000K, Std. Dev ±3%)  60D —  ULOR CCT CRI Beam angle LED Manufacturer LED model  15D —  Working current of single LED  30D —  60D —	5050 140lm/W 3030 140lm/W 5050 160lm/W 3030 140lm/W 5050 160lm/W 3030 62400lm 5050 67200lm 3030 67200lm 3030 67200lm	DALI, 1-10V/PWM/Timer dimming -40°C to 50°C (-40 °F to 122 °F)  Meanwell/Inventronics  10kV, 20kV optional  3030 130lm/W 5050 140lm/W 3030 140lm/W 3030 140lm/W 3030 140lm/W 3030 78000lm 5050 84000lm 3030 84000lm	5050 135Im/W 3030 140Im/W 5050 155Im/W 3030 140Im/W 5050 155Im/W 3030 104000Im
Departing temperature Driver brand Surge Protection  Photometric Data  15D —  Efficacy(Im/W) (CRI 70Ra, 4000K, Std. Dev±3%)  60D —  Luminous flux (Im) (CRI 70Ra, 4000K, Std. Dev±3%)  60D —  ULOR CCT CCRI Beam angle LED Manufacturer LED model  15D —  Working current of single LED  30D —  60D —	5050 140lm/W 3030 140lm/W 5050 160lm/W 3030 140lm/W 5050 160lm/W 3030 62400lm 5050 67200lm 3030 67200lm 3030 67200lm	-40°C to 50°C (-40 °F to 122 °F)  Meanwell/Inventronics  10kV, 20kV optional  3030 130lm/W  5050 140lm/W  3030 140lm/W  3030 140lm/W  3030 140lm/W  5050 160lm/W  3030 78000lm  5050 84000lm	5050 135Im/W 3030 140Im/W 5050 155Im/W 3030 140Im/W 5050 155Im/W 3030 104000Im
Driver brand Surge Protection  Photometric Data  15D —  Efficacy(Im/W) (CRI 70Ra, 4000K, Std. Dev ±3%)  60D —  Luminous flux (Im) (CRI 70Ra, 4000K, Std. Dev ±3%)  60D —  ULOR  CCT  CRI  Beam angle  LED Manufacturer  LED model  15D —  Working current of single LED  30D —  60D —	5050 140lm/W 3030 140lm/W 5050 160lm/W 3030 140lm/W 5050 160lm/W 3030 62400lm 5050 67200lm 3030 67200lm 3030 67200lm	Meanwell/Inventronics 10kV, 20kV optional  3030 130lm/W 5050 140lm/W 3030 140lm/W 5050 160lm/W 3030 140lm/W 5050 160lm/W 3030 78000lm 5050 84000lm 3030 84000lm	5050 135Im/W 3030 140Im/W 5050 155Im/W 3030 140Im/W 5050 155Im/W 3030 104000Im
Surge Protection  Photometric Data  15D —  Efficacy(Im/W) (CRI 70Ra, 4000K, Std. Dev ±3%)  60D —  Luminous flux (Im) (CRI 70Ra, 4000K, Std. Dev ±3%)  60D —  ULOR  CCT  CRI  Beam angle  LED Manufacturer  LED model  15D —  Working current of single LED  30D —  60D —	5050 140lm/W 3030 140lm/W 5050 160lm/W 3030 140lm/W 5050 160lm/W 3030 62400lm 5050 67200lm 3030 67200lm 3030 67200lm	10kV, 20kV optional  3030 130lm/W 5050 140lm/W 3030 140lm/W 5050 160lm/W 3030 140lm/W 5050 160lm/W 3030 78000lm 5050 84000lm 3030 84000lm	5050 135Im/W 3030 140Im/W 5050 155Im/W 3030 140Im/W 5050 155Im/W 3030 104000Im
15D	5050 140lm/W 3030 140lm/W 5050 160lm/W 3030 140lm/W 5050 160lm/W 3030 62400lm 5050 67200lm 3030 67200lm 3030 67200lm	3030 130lm/W 5050 140lm/W 3030 140lm/W 5050 160lm/W 3030 140lm/W 5050 160lm/W 3030 78000lm 5050 84000lm	5050 135Im/W 3030 140Im/W 5050 155Im/W 3030 140Im/W 5050 155Im/W 3030 104000Im
15D	5050 140lm/W 3030 140lm/W 5050 160lm/W 3030 140lm/W 5050 160lm/W 3030 62400lm 5050 67200lm 3030 67200lm 3030 67200lm	5050 140lm/W 3030 140lm/W 5050 160lm/W 3030 140lm/W 5050 160lm/W 3030 78000lm 5050 84000lm 3030 84000lm	5050 135Im/W 3030 140Im/W 5050 155Im/W 3030 140Im/W 5050 155Im/W 3030 104000Im
### CRI 70Ra , 4000K, Std. Dev ±3%)  ### CRI 70Ra , 4000K, Std. Dev ±3%  ### CRI 70Ra	5050 140lm/W 3030 140lm/W 5050 160lm/W 3030 140lm/W 5050 160lm/W 3030 62400lm 5050 67200lm 3030 67200lm 3030 67200lm	5050 140lm/W 3030 140lm/W 5050 160lm/W 3030 140lm/W 5050 160lm/W 3030 78000lm 5050 84000lm 3030 84000lm	5050 135Im/W 3030 140Im/W 5050 155Im/W 3030 140Im/W 5050 155Im/W 3030 104000Im
### CRI 70Ra , 4000K, Std. Dev ±3%)  ### CRI 70Ra , 4000K, Std. Dev ±3%  ### CRI 70Ra	3030 140lm/W 5050 160lm/W 3030 140lm/W 5050 160lm/W 3030 62400lm 5050 67200lm 3030 67200lm 5050 76800lm 3030 67200lm	3030 140lm/W 5050 160lm/W 3030 140lm/W 5050 160lm/W 3030 78000lm 5050 84000lm 3030 84000lm	3030 140lm/W 5050 155lm/W 3030 140lm/W 5050 155lm/W 3030 104000lm
(CRI 70Ra , 4000K, Std. Dev ±3%)  60D —  Luminous flux (Im) (CRI 70Ra , 4000K, Std. Dev ±3%)  60D —  ULOR  CCT  CCRI  Beam angle  LED Manufacturer  LED model  15D —  Working current of single LED  30D —	5050 160lm/W 3030 140lm/W 5050 160lm/W 3030 62400lm 5050 67200lm 3030 67200lm 3030 67200lm	5050 160lm/W 3030 140lm/W 5050 160lm/W 3030 78000lm 5050 84000lm 3030 84000lm	5050 155lm/W 3030 140lm/W 5050 155lm/W 3030 104000lm
CRI 70Ra, 4000K, Std. Dev ±3%    30D	3030 140lm/W 5050 160lm/W 3030 62400lm 5050 67200lm 3030 67200lm 5050 76800lm 3030 67200lm	5050 160lm/W 3030 140lm/W 5050 160lm/W 3030 78000lm 5050 84000lm 3030 84000lm	5050 155lm/W 3030 140lm/W 5050 155lm/W 3030 104000lm
Luminous flux (Im)  CRI 70Ra, 4000K, Std. Dev ±3%)  60D —  JLOR  CCT  CRI  Beam angle  LED Manufacturer  LED model  15D —  Morking current of single LED  60D —	3030 140lm/W 5050 160lm/W 3030 62400lm 5050 67200lm 3030 67200lm 5050 76800lm 3030 67200lm	3030 140lm/W 5050 160lm/W 3030 78000lm 5050 84000lm 3030 84000lm	3030 140lm/W 5050 155lm/W 3030 104000lm
Luminous flux (Im) (CRI 70Ra, 4000K, Std. Dev ±3%)  60D —  ULOR  CCT  CRI  Beam angle  LED Manufacturer  LED model  15D —  Working current of single LED  60D —	5050 160lm/W 3030 62400lm 5050 67200lm 3030 67200lm 5050 76800lm 3030 67200lm	5050 160lm/W 3030 78000lm 5050 84000lm 3030 84000lm	5050 155lm/W 3030 104000lm
Luminous flux (Im) (CRI 70Ra, 4000K, Std. Dev ±3%)  60D —  ULOR  CCT  CRI  Beam angle  LED Manufacturer  LED model  15D —  Working current of single LED  60D —	3030 624001m 5050 672001m 3030 672001m 5050 768001m 3030 672001m	3030 78000lm 5050 84000lm 3030 84000lm	3030 104000lm
Luminous flux (Im) (CRI 70Ra, 4000K, Std. Dev ±3%)  60D —  ULOR  CCT  CRI  Beam angle  LED Manufacturer  LED model  15D —  Working current of single LED  60D —	5050 672001m 3030 672001m 5050 768001m 3030 672001m	5050 84000lm 3030 84000lm	
JUOR  CCT  CRI  Geam angle  LED Manufacturer  LED model  Morking current of single LED  GOD  GOD  GOD  GOD  GOD  GOD  GOD  G	3030 67200lm 5050 76800lm 3030 67200lm	3030 84000lm	2020 1000001111
(CRI 70Ra, 4000K, Std. Dev±3%)  60D —  ULOR  CCT  CRI  Beam angle  LED Manufacturer  LED model  15D —  Working current of single LED  60D —	5050 768001m 3030 672001m		3030 112000lm
JUDOR  CCT  CRI  Beam angle  LED Manufacturer  LED model  15D —  Working current of single LED  60D —	3030 67200lm	5050 96000lm	5050 124000lm
ULOR CCT CRI Beam angle LED Manufacturer LED model  15D — Working current of single LED  60D —		3030 84000Im	3030 112000lm
CCT CRI Beam angle LED Manufacturer LED model  15D — Working current of single LED  60D —	5650 76666	5050 96000Im	5050 124000lm
CCT CRI Beam angle LED Manufacturer LED model  15D —  Working current of single LED  60D —		= 0%, @ Luminaire inclination 0°	3030 12-40001111
CRI Beam angle  LED Manufacturer  LED model  15D —  Working current of single LED 30D —  60D —		3000K, 4000K, 5000K, 5700K, 6500K	
Beam angle  LED Manufacturer  LED model  15D —  Working current of single LED 30D —  60D —		Ra70, Ra80, Ra90 optional	
LED Manufacturer LED model  15D —  Working current of single LED 30D —  60D —		15D/30D/60D	
Working current of single LED 30D —		SEOUL	
Morking current of single LED 30D —		SEOUL 3030/SEOUL 5050	
Working current of single LED 30D —	3030 168mA	3030 168mA	3030 177mA
60D —	5050 325mA	5050 325mA	5050 433mA
60D —	3030 119mA	3030 120mA	3030 116mA
	5050 184mA	5050 194mA	5050 259mA
	3030 194mA	3030 120mA	3030 116mA
Lens	5050 184mA	5050 194mA	5050 259mA
20113		nate (Better impact resistance than glass), m	
Moohanical Data	rotycatbo	nate (better impact resistance than glass), in	iodaidi desigii
Mechanical Data			
P/IK	IP66/IK09, according to standard EN 60529 and EN 62262		
Vibration resistance	3G, conform to standard IEC 68-2-6.		
SCX(EPA)	Front: 0.13834m² (1.49ft²); Front side: 0.242414m² (2.61ft²); Side: 0.122047m² (1.31ft²);		
Housing/Materials		Heavy-duty die-cast aluminum (EN AC-4610	•
Surface treatment	Anti-UV thermosetting polyester/80 micron epoxy primer + Anti-UV thermosetting polyester (for extremely corrosive environments)		
Painting	Black, Sliver gray, Custom request		
Cable	Pre-wired with a 30 cm cable (Other lengths on request)		
Mounting	Туре-А (Тор	fixed without driver box) / Type-U (Yoke moun	t with driver box)
Others			
ifespan		L90B10 > 52000 h, @Tq 25°C	
Narranty	5 years (Warranty extension up to 10 years on request)		
Certification	UL/CUL/FCC/I	ROHS/CE/TUV/ENEC/CB/SAA/RCM,For other certific	cates please request
Product size	552*552*243mm	552*552*243mm	552*552*243mm
Net weight (Bracket not included)		17.2kg	17.9kg
Carton size (Bracket not included)	16.8kg	620*620*260mm	620*620*260mm
Gross weight (Bracket not included)	16.8kg 620*620*260mm	19kg	19.7kg

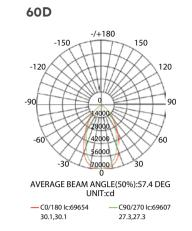
#### **Photometrics**








—C30/210,29.6deg



#### **Ordering Information**

— C0/180 lc:353054 — C90/270 lc:354895





#### TYPE OF SENSOR 00=Without Sensor SN=Motion Sensor PH=Photocell

CCT&CRI 3070=3000K 70CRI 3080=3000K 80CRI 4070=4000K 70CRI DV=Dimmable 4080=4000K 80CRI 5070=5000K 70CRI 5080=5000K 80CRI 5770=5700K 70CRI

5780=5700K 80CRI

Visor



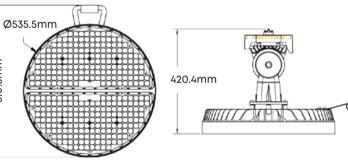
60=60D



#### Accessories SPD 10kV, 20kV optional Light visor Laser sight

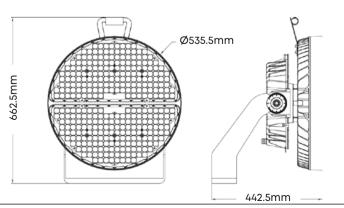
#### **Dimension**

#### Type-A Top Fixed



# 459.5mm Ø649.6mm -261.5mm-

#### Type-U Yoke Mount



#### IMS Series Specification Sheet



## Illuminate Your Future



wally@aokledlight.com www.aokledlight.com +1 626-986-4050 (US) +86 755 2357 9148 (CN)

Manufacturing: Building 1 & 4, St. George's Science and Technology Industrial Park, Shajing Street, Shenzhen, China, 518124.

Fuzhou HQ: Room 301, Yujing Business Center Zone 1, No. 12 Baihuazhou road, Cangshan district, Fuzhou, China, 350007

NorthAmerica HQ: 18541 E Gale Ave, City of Industry, CA91748 USA

Copyright @2022 AOK LED LIGHT CO., LTD. All Right Reserved.